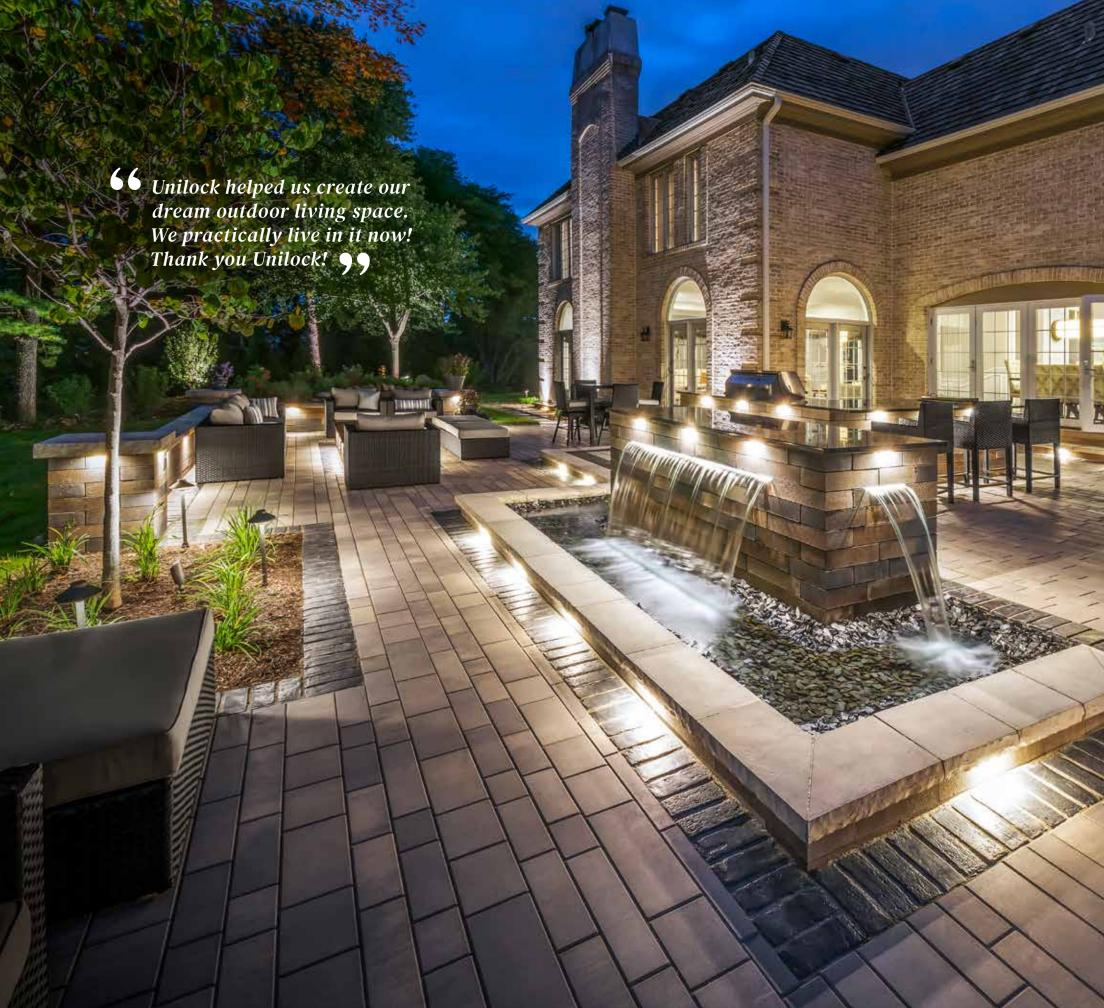


Unilock. Original

Trust The Best

When the time is right to create a truly exceptional outdoor space, from driveways and entrances, to backyard sanctuaries, and more, trust the original to make your dreams come true.



What's inside

8 Dream

If you can dream it, we can make it happen!

- 10 Outdoor Living
- 20 Pool Decks
- **26** Driveways
- 32 Entrances & Walkways
- 38 Urban spaces

42 Products

Unilock makes your landscape dreams come true with the highest quality products in the industry.

- 46 Pavers & Slabs
- 112 Retaining Walls & Vertical Features
- 128 Steps, Treads, Coping & Caps
- 134 Making Your Project Unique

144 Where Do I Begin?

Now that you've been inspired by our products and ideas, it's time to get down to the nitty gritty.

- 146 Learn about Unilock Products
- **151** Learn about the Process
- 154 Find a Contractor
- **156** Protect your Investment
- 158 Prestigious Public Spaces
- 160 Unilock Guarantee

10 Reasons to Choose Unilock

There's more to a successful project than what you see on the finished surface.

STYLES YOU CAN'T GET ANYWHERE ELSE



From the sleek, contemporary look of Umbriano™ to the timeless feel of weathered European cobblestones and everything in between, Unilock® has something for everyone's landscape dreams.

2 UNILOCK IDEA CENTER



The Unilock Outdoor Idea Center is a real place where you can walk through inspiring displays of Unilock products in a full-scale outdoor setting. Let our friendly customer service staff show you our amazing products and help you create your dream plan.

We'll even provide you with **free product samples.**

We're here to help you every step of the way.



Unilock Outdoor Idea Center 35 Commerce Dr. Uxbridge, MA 01569

3 ADVANCED TECHNOLOGY



With products to suit every budget and a huge variety of material types, Unilock will make your landscape dreams come true!

- > EasyClean™ Stain Resistance
 Factory sealed to provide integral surface
 protection from stains
- > Reala™ Technology Cast from natural stone, brick and historic European cobblestones
- > Ultima™ Concrete Technology
 Up to 4x stronger than poured-in-place concrete
- > ColorFusion™ Technology

 Randomly dispersed color and granite particles

GREENER CHOICES - WATER MANAGEMENT



We began selling permeable pavers more than 25 years ago and have more experience in this area than any other manufacturer. Permeable pavers are a popular choice to unlock useable space in municipalities where non-permeable lot coverage is restricted. They allow water to flow through extra wide joints to replenish the natural eco-system.



This icon indicates permeable products.

5 UNSURPASSED DURABILITY



There isn't a better paving product in the world. Unilock products set the standard for quality in the industry.

Every Unilock product is...

- > Durable
- > Made with colorfast pigments
- > Slip resistant
- > Resistant to salt erosion
- > Designed to tolerate oil and gas spills
- > Backed by our Transferable Lifetime Guarantee





6 THE GO-TO PRODUCT FOR PROFESSIONALS



There's good reason why the pros choose Unilock products. From architects and landscape architects to city engineers and commercial property owners, Unilock is preferred by professionals.

Many of the products featured in this catalog have been installed in large scale commercial projects in some of the most prestigious spaces in North America. If we're the choice of the pros, shouldn't you choose us, too?

MORE EXPERIENCE THAN ANYONE ELSE



Founded in 1972, Unilock was the first to manufacture paving stones in North America. Over the past 48 years, we have perfected our manufacturing process and have developed technologies to create products that set the bar for innovation and creativity.

Our world-class production facilities are renowned for their safety and cleanliness and are staffed with the most experienced production people in the industry.

This, in combination with our ongoing investment in technologically advanced equipment, ensures we're able to provide the best in quality, consistency and design.



8 UNBEATABLE PRODUCT GUARANTEE



Unilock was the first to offer a Transferable Lifetime Guarantee on our manufactured products. That's quite the commitment since we have almost 2 billion stones on the ground! You can sleep well at night knowing that Unilock is behind you 100%.

GUARANTEED TO DO THE JOB RIGHT



A product is only as good as the workmanship used to install it. Unilock Authorized Contractors are rigorously screened and hand-picked for their quality workmanship and exceptional business practices which enables us to guarantee their workmanship for a period of two years. When you choose a Unilock Authorized Contractor, you can be assured that you are getting the best in the business.

10 WE'RE HERE TO HELP



Unilock is a family owned company that cares about the success of your project. Contractors know that help from Unilock is only a phone call away and we're committed to providing the best customer experience in the industry.

Outdoor Living
Pool Decks
Driveways
Entrances & Walkways
Urban Spaces

Dream

If you can dream it, we can make it happen!

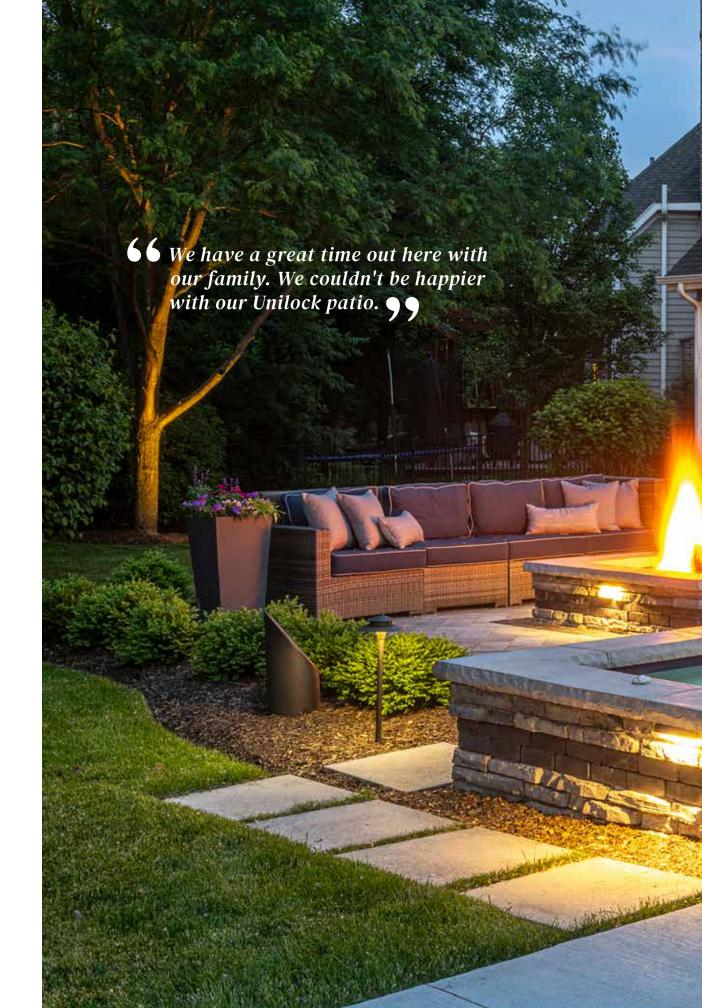
Whether you're dreaming of an intimate patio, a practical driveway or a luxurious outdoor living space, Unilock has everything you need to make your dream come true.



Unlock the Possibilities!


Outdoor Living

Imagine extending your living space outdoors. An elegant and beautiful backyard not only adds tremendous value to your home, it also adds wonderful opportunities for your family to enjoy time together.



Pavers: Umbriano™ (Winter Marvel) with Copthorne* (Basalt) accent Wall: Rivercrest* Wall (Coastal Slate) with Copthorne (Basalt) accent and Ledgestone™ (Grey) coping and pillar caps







With outdoor spaces designed for alfresco living, you'll gain a new appreciation for outdoor dining, relaxing, enjoying conversation in a peaceful environment and entertaining friends and family in style.

LEFT PAGE

Pavers: Beacon Hill" Flagstone (Almond Grove) with Copthorne* (Basalt) and Brussels Block* (Almond Grove) accents

TOP RIGHT

Pavers: Umbriano™ (Summer Wheat) with Town Hall* (Burnt Clay) accent and Natural Stone (Indian Coast) step

BOTTOM RIGHT

Pavers: Bristol Valley* (Steel Mountain) with Copthorne* (Basalt) accent

Wall: Brussels Dimensional System[™] (Sierra) with Copthorne (Basalt) accent and Ledgestone[™] (Buff) coping




EXPAND YOUR HOME

A new outdoor living space can add functional square footage to your existing home by providing a new space to relax and entertain. Consider first how you would like to use the space, and then design it as an extension of your interior decorating style. Even a small space can appear bigger by using different paver colors, paver borders, elevation changes and seat walls to define distinct areas for cooking, eating and relaxing.



Pavers: Umbriano™ (Winter Marvel) with Town Hall® (Basalt) accent
Wall: Rivercrest® Wall (Coastal Slate) with Copthorne

Wall: Rivercrest* Wall (Coastal Slate) with Copthorne* (Basalt) accent and Ledgestone* (Grey) coping and pillar caps



Pavers: Beacon Hill" Smooth (Sierra) with Town Hall" (Basalt) accent Wall: U-Cara" Bavarian (Pitched)



Did You Know?

Unilock offers a software program that creates 3D visuals of your design. The software is called Uvision* 3D Landscape Creator and it's available to your contractor or designer.

GET INSPIRED!

Fire features are growing in popularity because they add visual interest and warmth that makes the space more enjoyable to use in cooler weather. Lighting installed in gardens, low walls, steps and pillars will also help draw people outside in the evening and adds visual appeal that you can enjoy from inside your home. Snow-covered pillars and walls can make beautiful accents to your property in the winter months.





TOP LEFT

Pavers: Beacon Hill™ Smooth (Steel Mountain) with Town Hall® (Basalt) accent

Seat Wall: U-Cara® Steel Mountain (Pitched) with U-Cara Opal (Smooth) accent and Universal Coping (Light Grey)


Firepit: U-Cara Opal (Smooth) with Universal Coping (Light Grey)

BOTTOM LEFT

Pavers: Artline" (Umbriano Finish - Winter Marvel) with Mattoni" (Dark Charcoal) accent Wall: U-Cara Opal (Smooth) with Universal Coping (Light Grey)

RIGHT PAGE

Pavers: Umbriano" (Winter Marvel) with Umbriano (Midnight Sky) accent Wall: Rivercrest* Wall (Coastal Slate) with Natural Stone (Black River) pillar caps and Ledgestone" (Grey) steps





BEST IN SHOW



"There are no amenities missed in this job. It was a real honor, for sure."

Sam Gembel
PRESIDENT OF ATLAS OUTDOOR

Atlas Outdoor shows its strength in design and workmanship

2020 Best in Show Winner in the Unilock Awards of Excellence

This home was in the midst of construction when Sam Gembel, President of Atlas Outdoor, first met with the owners of this golf course-side property. During these early conversations he learned that the homeowners love to entertain, and that they didn't want any lawn to maintain in the approximately 5,500 sq. ft. backyard. This gave Atlas a very generous canvas to work with.







"Getting to see the Uvision design gave us a better idea of how the space would lay out before the heavy machinery even showed up to start digging!" said the homeowner.

The stunning, multi-level design was constructed with Lineo verticals and Umbriano pavers. It contains numerous water elements, two fire features (a gas fire pit and a wood-burning fireplace) and a covered pavilion with a complete outdoor kitchen and bar, with smaller patios used to divide the large area into intimate "rooms." LED lights add ambience and help ensure safe footing after dark.


In order to complete the project, the Atlas team was on site nearly every day for approximately four months.

However, they did experience an unusual job hazard...stray golf balls from the "very active fairway" behind the home. "We heard 'fore!' several times a day," said Sam jokingly.

"When we were dreaming of our outdoor living space, we had two non-negotiables at the top of our list. We wanted it to be built to last, and we wanted to work with a local, reputable contractor. Unilock made it an easy choice with many products to choose from, and the Atlas Outdoor team brought it to life even better than we could have imagined!"

Mike & Kathy

HOMEOWNERS



Pavers: Umbriano™ (French Grey) with Town Hall® (Basalt) accent

Wall: Fire Feature, Water Feature and Outdoor Kitchen built with Lineo Dimensional Stone* (Limestone) and Lineo Dimensional Stone* (Midnight Charcoal) accent


Steps & Coping: Natural Stone





Pool Decks


The beauty of a built-in swimming pool is trumped by the excitement of having it right in your own backyard! Here your imagination can run wild, with the addition of complementary pavers, slabs, borders, and vertical features to enhance and distinguish.

Pavers: Bristol Valley* (Steel Mountain) with Copthorne* (Basalt) and Brussels Block* (Almond Grove) accents and Brussels Fullnose Coping (Sierra) Wall: Brussels Dimensional System™ (Sierra) with Brussels Fullnose (Sierra) pool coping and Brussels Fullnose (Sierra) coping and step treads









SIZE MATTERS

When planning your pool deck, four feet is the minimum perimeter around the pool for basic access. However, if you intend to use the pool deck as a patio for entertaining or sunbathing, you'll need to increase this significantly. Be sure to keep in mind the size of your outdoor furniture; it's typically much bigger than indoor furniture!

LEFT PAGE

Upper Pavers: Artline" (Steel Mountain) with Mattoni" (Dark Charcoal) and Brussels Block* (Limestone) accents

Lower Pavers: Westport™ (Steel Mountain) with Mattoni (Dark Charcoal) and Brussels Block (Limestone) accents


Wall: Brussels Dimensional System" (Limestone) with Copthorne* (Basalt) accent and Ledgestone** (Buff) coping

TOP RIGHT

Paver: Beacon Hill™ Smooth XL (Steel Mountain)

BOTTOM RIGHT


Wall: U-Cara* (Steel Mountain Pitched) with U-Cara (Midnight Sky Umbriano - special order) accent and Natural Stone (Stone Cliff Grey) coping



Naturally, the deck surrounding a pool not only enhances its elegance, it's also important for safety reasons.

SAFETY CONSIDERATIONS

The paver you choose for your pool deck deserves special consideration because you'll be walking on it in your bare feet! Be sure to choose a color that won't absorb too much heat from the summer sun. A smoother surface is pleasing to walk on, but make sure it's sufficiently non-slip. Umbriano™ is our most popular choice for pool decks. For the coping around the edge of the pool, avoid products with abrasive edges. A contrasting coping color or inset border is also something to consider, as it helps define the pool edge.





LEFT

Pavers: Beacon Hill™ Flagstone (Almond Grove) with Copthorne* (Burgundy Red) accent and Natural Stone coping Circle Inset: Richcliff* (Dawn Mist) with Copthorne (Burgundy Red) accent Wall: Estate Wall™ (Almond Grove)

RIGHT


Paver: Umbriano™ (Winter Marvel)
Wall: Rivercrest® Wall (Coastal Slate)

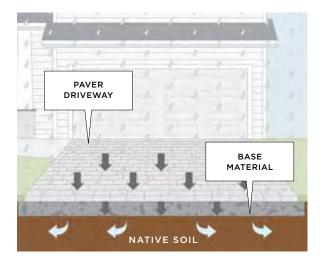


Driveways

There's nothing like the welcome you'll feel when you pull up to your Unilock driveway. A stunning paver driveway is an investment that adds instant curb appeal and value to your home. Your Unilock driveway will be strong, durable and designed to withstand heavy use throughout the year while looking beautiful for years to come!








THINK GREEN 🍪

Permeable pavers allow rainwater to flow between the joints, through base materials and into the subsoil below. This reduces puddling on the driveway surface when it rains, and reduces ice build-up in winter. It also provides a dual "green" benefit; not only does it reduce the amount of water that flows into storm sewers but it also provides moisture to surrounding plant material.





TOP LEFT

Paver: Town Hall® (Basalt)


BOTTOM LEFT


Paver: Courtstone*(Pebble Taupe and Dawn Mist) with Copthorne*(3 Color Blend) accent

RIGHT PAGE

Paver: Tribeca Cobble" (Crystalline Basalt) with Tribeca Cobble (Peppered Granite) accent and Copthorne (3 Color Blend) insert







LEFT PAGE

Pavers: Richcliff* (Dawn Mist) with Copthorne* (3 Color Blend) accent and apron

TOP RIGHT

Pavers: Umbriano™ (Summer Wheat) with Courtstone® (Basalt) accent and driveway

BOTTOM RIGHT


Pavers: Artline™ (Steel Mountain) with Series™ (Black Granite) accent



Entrances & Walkways

A great looking front entrance gives guests a warm welcome.
Attractive steps that are wide enough to easily navigate, low garden walls and planter boxes, and smartly placed lighting all contribute to a cozy feeling that smooths the transition from the street to your home.

Pavers: Umbriano™ (Summer Wheat) with Town Hall* (Burnt Clay) accent Steps: Natural Stone (Indian Coast)





Paver: Copthorne® (3 Color Blend) accent

Did You Know?

Unilock offers homeowners and contractors free samples so you can match our products to your home.

A PLACE TO SIT


Even a modest front yard can usually accommodate a small seating space. Picture yourself enjoying your morning coffee or watching the kids playing as you proudly admire your beautiful Unilock entry.


Pavers: Richcliff* (Dawn Mist and Pebble Taupe) with Copthorne (3 Color Blend) accent





Pavers: Beacon Hill™ Smooth (Steel Mountain) with Copthorne (Basalt) accents **Steps:** Copthorne (Basalt) accent fascia with Ledgestone™ (Buff) step treads





COMPLEMENT YOUR HOME

The exterior of your home should set the stage for the design, textures and colors you choose. Consider replicating, augmenting or complementing the architectural features of your home.

LEFT PAGE

Pavers: Richcliff* (Dawn Mist and Pebble Taupe) with Courtstone* (Basalt) accent

TOP RIGHT

Pavers: Town Hall® (Heritage Red) with Ledgestone™ (Buff) step treads


BOTTOM RIGHT

Pavers: Copthorne® (3 Color Blend) with Brussels Block® (Limestone) accents Wall: Rivercrest® Wall (Buff) with Ledgestone (Buff) coping and pillar caps



Urban Spaces

You can use any of our products to create unique Urban Spaces that work beautifully in diminutive yards. Improve your curb appeal with a stunning front entrance with or without a driveway and extend your living area outdoors. Unilock is the perfect solution for economical, functional and beautiful outdoor spaces no matter the size!






TOP RIGHT


Paver: Umbriano[™] (Summer Wheat)

BOTTOM RIGHT

Pavers: Richcliff* (Dawn Mist) with Copthorne (Basalt) accent Grill Island: Rivercrest* Wall (Coastal Slate)







LOOK HERE!

The right focal point will add visual interest that will make your modestly-sized space feel more grand.

LEFT PAGE


Paver: Umbriano™ (French Grey)

TOP RIGHT

Paver: Natural Stone (Stone Cliff Grey)
Firepit: Lineo™ Dimensional Stone (Limestone)
with Ledgestone™ Fullnose (Grey) coping

BOTTOM RIGHT

Pavers: Beacon Hill™ Smooth (Steel Mountain)
with Mattoni™ (Dark Charcoal) accent
Grill Island: Lineo Dimensional Stone (Limestone)
with Mattoni (Dark Charcoal) accent



Pavers
Slabs
Retaining Walls & Vertical Features
Steps, Treads, Coping & Caps
Making your Project Unique

Products

Unilock makes your landscape dreams come true with the highest quality products in the industry.



Unilock Product Categories

Unilock makes your landscape dreams come true with the highest quality pavers and walls in the industry. We offer five categories of products that are designed to offer you beauty, longevity and low maintenance.
Whatever Unilock product you choose, we stand behind it 100%.

CLASSIC

Our budget-friendly, Unilock Classic pavers and walls are manufactured to exceed ASTM standards for quality and strength. Available in classic shapes and styles, these products utilize a traditional product mix of large and small aggregates that is consistent from top to bottom with color mixed throughout.



ENDURACOLOR"

The refined surface of Unilock EnduraColor products is achieved with a two-step manufacturing process that combines a base of coarser aggregates for a stronger foundation with concentrated color and wear-resistant finer aggregates on top. This process protects the surface from the appearance of fading over time because the top layer prevents large, lighter color aggregates from ever showing through. Now, with U-Cara*, walls are available with EnduraColor too!



SELEGANCE **

Deep, rich colors and a multitude of unique Reala™ textures combine to deliver the timeless beauty of Unilock Elegance. From the timeworn look of European cobblestones, to the classic luxury of riven natural stone slabs, our Elegance collection offers styles you can't get anywhere else. Thanks to Ultima™ Concrete, the look you purchase is the look that will last, with up to 4x the strength of poured-in-place concrete.



Did You Know?

Unilock was the first company to bring EnduraColor technology to North America, more than 25 years ago.



PERMEABLE

To reduce the amount of rainwater that flows off the surface of your new pavers and into storm sewers, consider a permeable paving system. Unilock permeable pavers have extra wide joint spaces and are installed on a special aggregate base so water flows through, replenishing the natural ecosystem.

The Product is Roughly 20% of the Total Cost

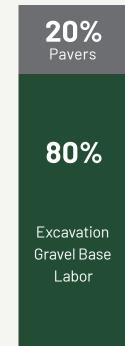
BUY THE BEST!

The major cost of your project is the prep work and installation – not the cost of the product (the ratio is approximately 20% product 80% installation). Don't compromise! Choose the product you love, to get the maximum enjoyment from the investment you've made below the surface

CONSTRUCTION CROSS SECTION

PROJECT COST









UNILOCK° COLLECTION OF

Pavers & Slabs

From traditional shapes and textures to the most advanced technology and unique styles, the choices available in our paver collection are unrivaled in the industry.

Richcliff® (Dawn Mist) with Series™ (Black Granite) accent and Brussels Fullnose™ (Limestone)



CLASSIC | BRUSSELS BLOCK

CLASSIC

Brussels Block[®]

ADVANTAGES

ANTIQUED FINISH

Distressed, timeworn finish

DRIVE FRIENDLY

Can handle vehicular loads



ALMOND GROVE



LIMESTONE



SIERRA



XL STONE 8½ x 13³½ x 2³½" 208 x 348 x 70mm



STANDARD STONE 6% x 81/4 x 23/4" 173 x 208 x 70mm



HALF STONE 41/8 x 67/8 x 23/4" 104 x 173 x 70mm



FULLNOSE COPING 6 x 12 x 2³/₄" 150 x 300 x 70mm



PRODUCTS CLASSIC | CAMELOT

CLASSIC

Camelot

ADVANTAGES

DRIVE FRIENDLY

Can handle vehicular loads







SIERRA



GRANITE



CHARCOAL RECTANGLE ONLY





SQUARE 6 x 6 x 2³/₈" 150 x 150 x 60mm



PRODUCTS

CLASSIC | HOLLANDSTONE

Hollandstone^{**}

ADVANTAGES

DRIVE FRIENDLY

Can handle vehicular loads



ALMOND GROVE



SIERRA



CHARCOAL



RUSTIC RED



GRANITE



100 x 200 x 60mm

80mm thickness is available by Special Order.



CLASSIC

Eco-Priora *

ADVANTAGES

PERMEABLE

Can be installed to allow water to flow through

DRIVE FRIENDLY

Can handle vehicular loads



GRANITE



Also Available in Umbriano™, Series™, Premier or Tumbled Finishes as Special Order.

SIERRA



LARGE SQUARE10 x 10 x 31/8"
240 x 240 x 80mm
SPECIAL ORDER




RECTANGLE 5 x 10 x 31/6" 120 x 240 x 80mm



SQUARE 5 x 5 x 31/8" 120 x 120 x 80mm SPECIAL ORDER

Granite



CLASSIC

Treo Classic

ADVANTAGES

DRIVE FRIENDLY

Can handle vehicular loads



ALMOND GROVE



GRANITE BLEND



SIERRA



LARGE RECTANGLE $8\% \times 13\% \times 23\%$ " $225 \times 338 \times 60$ mm



SQUARE 8% x 8% x 23/8" 225 x 225 x 60mm



SMALL RECTANGLE 4½ x 8¾ x 2¾ " 112 x 225 x 60mm

3 UNIT RANDOM BUNDLE

Granite Blend





Treo[®] Premier

ADVANTAGES

DRIVE FRIENDLY

Can handle vehicular loads







ALMOND GROVE



FOSSIL



STEEL MOUNTAIN



SIERRA

LARGE RECTANGLE 8% x 13¼ x 2³/₈" 225 x 338 x 60mm



SQUARE 8% x 8% x 23%" 225 x 225 x 60mm



SMALL RECTANGLE 4½ x 8¾ x 2¾8" 112 x 225 x 60mm

3 UNIT RANDOM BUNDLE



CHARCOAL SMALL RECTANGLE ONLY



BROWN SMALL RECTANGLE ONLY



SMALL RECTANGLE 4½ x 8 ½ x 2 3 ½ " 112 x 225 x 60 mm





Treo® Smooth ® New

ADVANTAGES

PERMEABLE

Can be installed to allow water to flow through

DRIVE FRIENDLY

Can handle vehicular loads





FOSSIL STEEL MOUNTAIN



LARGE RECTANGLE 8% x 131/4 x 23/8" 225 x 338 x 60mm



SQUARE 8% x 8% x 23/8" 225 x 225 x 60mm



SMALL RECTANGLE $4\frac{1}{2} \times 8\frac{7}{8} \times 2\frac{3}{8}$ " $112 \times 225 \times 60$ mm

3 UNIT RANDOM BUNDLE

Pavers: Steel Mountain with Hollandstone" (Charcoal) accent **Wall:** Estate Wall" (Granite) with Universal Coping (Light Grey)



Transition

ADVANTAGES

DRIVE FRIENDLY

Can handle vehicular loads



ALMOND GROVE



FOSSIL



STEEL MOUNTAIN



TUSCANY



SIERRA

NEW YORK BLEND



CHARCOAL 6X9 ONLY





6 x 6 x 2³/₈" 150 x 150 x 60mm





ADVANTAGES

PERMEABLE

Can be installed to allow water to flow through

DRIVE FRIENDLY

Can handle vehicular loads



BAVARIAN STEEL MOUNTAIN







MEDIUM RECTANGLE 13³/₄ × 8¹/₄ × 2³/₄" 350 × 210 × 70mm



SMALL RECTANGLE 67/8 x 81/4 x 23/4" 173 x 210 x 70mm

3 UNIT RANDOM BUNDLE

 $\textbf{Pavers:} \ \, \textbf{Bavarian with Town Hall} \text{`(Basalt) border}$

Walls: U-Cara® Bavarian (Pitched) with Universal Coping (Tan)





Beacon Hill Flagstone 60 mm

ADVANTAGES

PEDESTRIAN FRIENDLY

Not recommended for vehicular



ALMOND GROVE



NEW YORK BLEND









SQUARE $14 \times 14 \times 2^{3}/8$ "



SMALL RECTANGLE $7 \times 14 \times 2^{3/8}$ " 180 x 360 x 60mm

STEEL MOUNTAIN

FOSSIL



3 UNIT RANDOM BUNDLE

14 x 21 x 23/8"

LARGE RECTANGLE

360 x 540 x 60mm





Beacon Hill[™] Flagstone 80 mm

ADVANTAGES

DRIVE FRIENDLY

Can handle vehicular loads



FOSSIL SPECIAL ORDER



STEEL MOUNTAIN SPECIAL ORDER



LARGE RECTANGLE 14 x 21 x 31/8" 360 x 540 x 80mm



SQUARE 14 x 14 x 31/8" 360 x 360 x 80mm



SMALL RECTANGLE 7 x 14 x 31/8" 180 x 360 x 80mm

3 UNIT RANDOM BUNDLE SPECIAL ORDER

 $\textbf{Pavers:} \ \ \textbf{Steel Mountain with Copthorne} \\ \textbf{`(Basalt) border}$

Walls: U-Cara® Steel Mountain (Pitched) with Natural Stone steps





Beacon Hill Smooth

ADVANTAGES

ALMOND GROVE

PEDESTRIAN FRIENDLY

Not recommended for vehicular







FOSSIL



SIERRA STEEL MOUNTAIN



LARGE RECTANGLE 14 x 21 x 2³/₈" 360 x 540 x 60mm



SQUARE 14 x 14 x 2³/₈" 360 x 360 x 60mm



SMALL RECTANGLE $7 \times 14 \times 2^{3/8}$ " 180 x 360 x 60mm

NEW YORK BLEND

3 UNIT RANDOM BUNDLE

Pavers: Steel Mountain

 $\textbf{Walls:} \quad \textbf{U-Cara}^* \textbf{Steel Mountain (Pitched) and Opal (Smooth) with Universal Coping (Light Grey) and Ledgestone" (Grey) Pillar Capabase (Grey) and Ledgestone (Gre$





Beacon Hill[™] Smooth XL

ADVANTAGES

PEDESTRIAN FRIENDLY

Not recommended for vehicular



ALMOND GROVE



SIERRA



FOSSIL



TUSCANY



NEW YORK BLEND



STEEL MOUNTAIN



XL UNIT21 x 35 x 2³/₈"
540 x 890 x 60mm



Westport

Exclusive to **UNILOCK**

ADVANTAGES



Factory sealed to provide integral surface protection from stains

DRIVE FRIENDLY

Can handle vehicular loads



BAVARIAN



FOSSIL NEW



NEW YORK BLEND



STEEL MOUNTAIN



MIDNIGHT CHARCOAL

5 x 10 ONLY



LARGE RECTANGLE 10 x 15 x 2³/₄" 254 x 380 x 70 mm



SQUARE 10 x 10 x 2³/₄" 254 x 254 x 70mm



RECTANGLE 5 x 10 x 2³/₄" 127 x 254 x 70mm



RECTANGLE 5 x 10 x 2³/₄" 127 x 254 x 70mm





Bristol Valley^{*}

Exclusive to **UNILOCK**

ADVANTAGES



Factory sealed to provide integral surface protection from stains

PEDESTRIAN FRIENDLY

Not recommended for vehicular







BAVARIAN FOSSIL NEW STEEL MOUNTAIN



LARGE RECTANGLE 14 x 21 x 2³/₈" 360 x 540 x 60mm



SQUARE 14 x 14 x 2³/₈" 360 x 360 x 60mm



SMALL RECTANGLE $7 \times 14 \times 2^{3}/8$ " $180 \times 360 \times 60$ mm



Mattoni™

Exclusive to **UNILOCK**

ADVANTAGES



Factory sealed to provide integral surface protection from stains


ANTIQUED FINISH

Distressed, timeworn finish

DRIVE FRIENDLY

Can handle vehicular loads







SABLE BLEND

GRANITE BLEND NEW

DARK CHARCOAL



Granite Blend





Artline[™] SMOOTH FINISH

ADVANTAGES

DRIVE FRIENDLY

Can handle vehicular loads





FOSSIL NEW

STEEL MOUNTAIN







Artline™ umbriano™ finish

Exclusive to **UNILOCK**

ADVANTAGES



Factory sealed to provide integral surface protection from stains

COLORFUSION™

Subtly mottled color finish

DRIVE FRIENDLY

Can handle vehicular loads





FRENCH GREY

WINTER MARVEL

2 COLOR BLEND BLENDED ON SITE







Umbriano[™] 60mm

Exclusive to **UNILOCK**

ADVANTAGES



Factory sealed to provide integral surface protection from stains

COLORFUSION™

Subtly mottled color finish

PEDESTRIAN FRIENDLY

Not recommended for vehicular











WINTER MARVEL



LARGE RECTANGLE 14 x 21 x 2³/₈" 360 x 540 x 60mm



SQUARE 14 x 14 x 2³/₈" 360 x 360 x 60mm



SMALL RECTANGLE $7 \times 14 \times 2^{3}/8$ " $180 \times 360 \times 60$ mm



Umbriano[™] 70mm

Exclusive to **UNILOCK**

ADVANTAGES



Factory sealed to provide integral surface protection from stains

COLORFUSION™

Subtly mottled color finish

24" slabs not recommended for vehicular All other sizes can handle vehicular loads



FRENCH GREY SPECIAL ORDER



MIDNIGHT SKY SPECIAL ORDER



SUMMER WHEAT SPECIAL ORDER



WINTER MARVEL SPECIAL ORDER



24 x 24 x 2³/₄" 600 x 600 x 70mm



12 x 24 x 2³/₄" 300 x 600 x 70mm



16 x 16 x 2³/₄" 400 x 400 x 70mm



8 x 16 x 2³/₄" 200 x 400 x 70mm



8 x 8 x 2³/₄" 200 x 200 x 70mm



LEFT Series banding idea for paverArtline™ (Steel Mountain) with
Black Granite accent

RIGHT
Series banding idea for wall
Lineo Dimensional Stone (Limestone)
with Black Granite accent and
Ledgestone™ (Grey) coping and pillar cap

BOTTOM
Peppered Granite
3 Unit Random Bundle



Series[™]

ADVANTAGES

Granite, Quartz and Marble surface materials

DRIVE FRIENDLY

Random Bundle not recommended for vehicular All other sizes can handle vehicular loads

70mm



BLACK GRANITE



4 x 8 x 2³/₄" 100 x 200 x 70mm



6 x 6 x 2³/₄" 150 x 150 x 70mm

60mm



PEPPERED GRANITE SPECIAL ORDER



LARGE RECTANGLE $14 \times 21 \times 2^{3}/8$ " $360 \times 540 \times 60$ mm



SQUARE 14 x 14 x 2³/₈" 360 x 360 x 60mm



SMALL RECTANGLE $7 \times 14 \times 2^{3}/8$ " $180 \times 360 \times 60$ mm





Tribeca Cobble[™] **⊘**

ADVANTAGES

Granite, Quartz and Marble surface materials

PERMEABLE

Can be installed to allow water to flow through

DRIVE FRIENDLY

Can handle vehicular loads



CRYSTALLINE BASALT



PEPPERED GRANITE



LARGE RECTANGLE 51/8 x 12 x 2³/₄" 130 x 305 x 70mm



MEDIUM RECTANGLE $5\frac{1}{8} \times 9 \times 2\frac{3}{4}$ " $130 \times 230 \times 70$ mm



SMALL RECTANGLE $5\frac{1}{8} \times 7 \times 2^{3}\frac{4}{9}$ " $130 \times 175 \times 70$ mm



CURB UNIT7 x 9 x 11½ x 4"
180 x 230 x 290 x 100mm



TOP

Indian Coast

воттом

Paver: Stone Cliff Grey Grill island and firepit: Rivercrest* Wall (Buff) and Rivercrest Firepit (Buff)

Please contact your contractor or a local Unilock Authorized Dealer for more information and availability.

LOOKING FOR MORE INFORMATION?

Visit Unilock.com to download a Natural Stone Brochure.



JCTS SLABS | NATURAL STONE SANDSTONE

PRODUCTS

Natural Stone

SANDSTONE

Suitable for pool decks, wood decks, patios, entrances and concrete overlays.

PEDESTRIAN FRIENDLY

Not recommended for vehicular







AUTUMN HARVEST

INDIAN COAST


STONE CLIFF GREY



12 x 24 x 7/8" 300 x 600 x 22mm



18 x 24 x 7/8" 450 x 600 x 22mm



24 x 24 x 7/8" 600 x 600 x 22mm



24 x 36 x 1/8" 600 x 900 x 22mm

See page 130-131 for Steps & Coping.



TOP

Black River path and banding with Indian Coast (Sandstone)

BOTTOM

Hearthstone

Please contact your contractor or a local Unilock Authorized Dealer for more information and availability.

LOOKING FOR MORE INFORMATION?

Visit Unilock.com to download a Natural Stone Brochure.



SLABS | NATURAL STONE LIMESTONE

Natural Stone

LIMESTONE

Suitable for pool decks, wood decks, patios, entrances and concrete overlays.

PEDESTRIAN FRIENDLY

Not recommended for vehicular







BLACK RIVER HEARTHSTONE WINTER MIST



12 x 24 x 1/8" 300 x 600 x 22mm



18 x 24 x 7/8" 450 x 600 x 22mm



24 x 24 x 7/8" 600 x 600 x 22mm



24 x 36 x 1/8" 600 x 900 x 22mm

See page 130-131 for Steps & Coping.





LEFT Travstone Gray - New

RIGHT Gotham Nero

BOTTOM Arbor Natural

Please contact your contractor or a local Unilock Authorized Dealer for more information and availability.

LOOKING FOR MORE INFORMATION?

Visit Unilock.com to download a Porcelain Tile Brochure.



SLABS | PORCELAIN TILE

Porcelain Tile

Suitable for wood deck and concrete overlays.

PEDESTRIAN FRIENDLY

Not recommended for vehicular

♦ DELCONCAUS



GOTHAM BIANCO NEW



TRAVSTONE GRAY NEW



GOTHAM BEIGE



TRAVSTONE BEIGE



GOTHAM GRAY



TRAVSTONE NOCE



235/8 x 235/8 x 3/4" 600 x 600 x 20mm



ARBOR BIANCO



ARBOR GRAY



ARBOR NATURAL



GOTHAM NERO

15³/₄ x 311/₂ x ³/₄" 400 x 800 x 20mm

See page 131 for Coping.



ELEGANCE | RICHCLIFF





Richcliff*

Exclusive to **UNILOCK**

Inspired by the texture of natural cut flagstone, Richcliff offers superior durability and timeless appeal ideal for driveways, patios, walkways and commercial projects. A multitude of stone textures were cast using Reala™ Technology, to ensure that finished projects will have a completely random and natural appearance. And unlike natural stone, which can crack, split and fade, Richcliff is virtually indestructible.



Dawn Mist



ELEGANCE | RICHCLIFF



Deep rich colors and unique textures

Richcliff^{*}

Exclusive to **UNILOCK**

ADVANTAGES

REALA™

Cast from natural stone

ULTIMA™

Up to 4x stronger than poured-in-place concrete

DRIVE FRIENDLY

Random Bundle can handle vehicular loads



DAWN MIST



PEBBLE TAUPE



PEBBLE TAUPE / DAWN MIST BLENDED ON SITE



SMOKE SHALE



RECTANGLE12 x 9 x 2³/₈"
300 x 226 x 60mm



SQUARE 9 x 9 x 2³/₈" 226 x 226 x 60mm



SMALL RECTANGLE 6 x 9 x 2³/₈" 150 x 226 x 60mm



LARGE RECTANGLE 21 x 12 x 2³/₈" 528 x 302 x 60mm

NOT RECOMMENDED FOR DRIVEWAYS







Courtstone[®]

Exclusive to **UNILOCK**

The polished look of Courtstone brings a luxurious, old-world elegance to driveways and walkways, with Ultima™ Concrete Technology providing up to four times the strength of conventional poured concrete. Using Reala™ Technology, the unique shapes of Courtstone were cast from real European cobblestones, but manufactured with a consistent base for efficient installation and superior interlock. It's a look that has remained popular for centuries.



Basalt with Brussels Block® (Limestone) accent





Deep rich colors and unique textures

Courtstone[®]

Exclusive to **UNILOCK**

ADVANTAGES

REALA™

Cast from natural stone

ULTIMA™

Up to 4x stronger than poured-in-place concrete

DRIVE FRIENDLY

Can handle vehicular loads



BASALT



DAWN MIST



XL RECTANGLE 51/8 x 83/8 x 23/8" 130 x 215 x 60mm





LARGE RECTANGLE 51/8 x 71/4 x 23/8" 130 x 185 x 60mm



 $5\frac{1}{8} \times 6\frac{1}{2} \times 2\frac{3}{8}$ " 130 x 165 x 60mm



51/8 x 53/4 x 23/8" 130 x 145 x 60mm

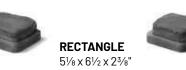


SQUARE 51/8 x 51/8 x 23/8" 130 x 130 x 60mm

PEBBLE TAUPE







SMALL RECTANGLE



BASALT / BELGIAN BLUE BLENDED ON SITE

DAWN MIST / PEBBLE TAUPE BLENDED ON SITE







Town Hall @

Exclusive to **UNILOCK**

The substantial proportions and unique color blending of Town Hall are modeled after historic North American clay street pavers. The timeless look makes it an excellent choice for driveways, patios, walkways and more, in either traditional or permeable applications. The rich colors and classic shape also make it popular for borders, banding and other accents. To ensure projects have a random appearance, Town Hall textures were cast from a multitude of different surfaces using Reala™ Technology. The result is vintage, streetscape charm that stands the test of time.





Deep rich colors and unique textures

Town Hall®

Exclusive to **UNILOCK**

ADVANTAGES

REALA™

Cast from historic brick

ULTIMA™

Up to 4x stronger than poured-in-place concrete

PERMEABLE

Can be installed to allow water to flow through

DRIVE FRIENDLY

Can handle vehicular loads



BURGUNDY RED



HERITAGE RED



HERITAGE CLAY



OLD OAK



HERITAGE 2 COLOR BLEND BLENDED ON SITE



3 COLOR BLEND BLENDED ON SITE



BASALT



STANDARD 4 x 9³/₄ x 2³/₄" 100 x 250 x 70mm

Basalt







Copthorne[®]

Exclusive to **UNILOCK**

Inspired by the rich color and timeworn beauty of European street pavers, Copthorne offers more delicate dimensions than Town Hall*. These proportions make it possible to design curved walkways and borders using Copthorne without the need for cutting. Cast using Reala** Technology for an authentic surface appearance, and Ultima** Concrete Technology to deliver up to four times the strength of conventional poured concrete, Copthorne offers timeless beauty.







Deep rich colors and unique textures

Copthorne[®]

Exclusive to **UNILOCK**

ADVANTAGES

REALA™

Cast from natural stone

ULTIMA™

Up to 4x stronger than poured-in-place concrete

DRIVE FRIENDLY

Can handle vehicular loads



BURGUNDY RED



OLD OAK



BURNT CLAY



3 COLOR BLEND BLENDED ON SITE



BASALT



STEEL BLUE



Pavers: 3 Color Blend (Burgundy Red, Burnt Clay and Old Oak) with Brussels Block* (Almond Grove) accent **Wall:** Rivercrest* Wall (Buff) with Ledgestone* (Buff) coping and steps





UNILOCK° COLLECTION OF

Retaining Walls & Vertical Features

Unlimited creative possibilities exist for retaining soil or building vertical features like grill islands and firepits. Now the durability of EnduraColor™ is available, thanks to our new U-Cara® Multi-Face Wall System.

Wall: U-Cara® Steel Mountain (Pitched) with Opal (Smooth) accent and Universal Coping (Light Grey) **Pavers:** Beacon Hill™ Smooth (Steel Mountain) with Town Hall® (Basalt) accent





ENDURACOLOR

U-Cara[®]

Multi-Face Wall System

Exclusive to **UNILOCK**

This patented wall system, exclusive to Unilock, represents a revolution in wall design. With U-Cara it's now possible to design walls, pillars, planters, fire features, grill islands and more, with the refined surface and long-lasting color of exclusive Unilock EnduraColor finishes.



Did You Know?

In 2019, U-Cara received the "red dot" award for high design quality and innovation.

UMBRIANO™ FINISH SPECIAL ORDER





SUMMER WHEAT

FRENCH GREY



WINTER MARVEL

PITCHED FINISH



BAVARIAN



FOSSIL



STEEL MOUNTAIN

SMOOTH FINISH



STEEL MOUNTAIN



OPAL


SERIES™ FINISH



BLACK GRANITE 3" PANEL ONLY

Steel Mountain (Pitched) and Opal (Smooth) accent and Natural Stone step treads and coping






U-Cara (Steel Mountain Pitched)
with U-Cara (Umbriano™ Midnight Sky
- special order) accent and Natural
Stone (Stone Cliff Grey) coping
Pavers: Copthorne®
(Steel Blue and Basalt

RIGHT U-Cara(Steel Mountain Pitched) with Series™(Black Granite) accent and Ledgestone™(Grey) coping

BOTTOM
U-Cara (Summer Wheat Umbriano Finish) with Umbriano pavers (Summer Wheat) with Town Hall*
(3 Color Blend) accent





Refined surface and long-lasting color

U-Cara[®]

Multi-Face Wall System

U-Cara Fascia Panels can be placed anywhere along the patented SureTrack™ Backer Block, allowing for pattern, color and texture combinations that are impossible to achieve with other systems. The design possibilities are endless for single or double sided vertical landscape features and retaining walls.

CHOOSE YOUR BASE UNIT



UNIVERSAL BASE UNIT

14 x 19 x 2" 355 x 482 x 55mm

ADVANTAGES

UMBRIANO™ FINISH **COLORFUSION™** Subtly mottled color finish

SERIES[™] FINISH Granite, Quartz and Marble surface materials

CHOOSE A BACKER SIZE



SURETRACK STANDARD BACKER

6 x 8 x 6" 150 x 200 x 150mm



SURETRACK LARGE BACKER

6 x 7½ x 12" 150 x 190 x 300mm



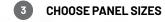
SURETRACK **CORNER BACKER**

6 x 7 x 12" 150 x 175 x 300mm



SURE TRACK CORNER INSERT

L = 2" 50mm





6"STANDARD FASCIA PANEL 6 x 18½ x 23/8"

150 x 466 x 60mm



STANDARD FASCIA **HALF PANEL**

6 x 91/4 x 23/8" 150 x 233 x 60mm



CLOSED-END FASCIA PANEL

6 x 21 x 23/8" 150 x 540 x 60mm



3" FASCIA PANEL

3 x 91/4 x 23/8" 75 x 233 x 60mm SERIES FINISH ONLY

2 UNIT CORNER BUNDLE

CHOOSE PANEL STYLES



SMOOTH



UMBRIANO



SERIES



CHOOSE COPING

UNIVERSAL COPING

14 x 19 x 2³/₄" 355 x 482 x 70mm

See page 150 for coping pairings.







US Pat. 9,453,341 (International Patents Pending)






LEFT
Rapid Pillar System (Buff) with
Ledgestone" (Buff) pillar caps and
Rivercrest Wall (Buff) risers with
Ledgestone (Buff) treads

RIGHT Fire Feature: Coastal Slate with Natural Stone (Black River) coping

BOTTOM
Grill Island: Coastal Slate with
Copthorne*(Basalt) accent
Pavers: Umbriano**(Winter Marvel) and
Courtstone*(Basalt) accent



Rivercrest* Wall

Exclusive to UNILOCK

ADVANTAGES

REALA™

Cast from natural stone

COPING OPTIONS

We recommend using Ledgestone™ or Natural Stone.



Did You Know?

In 2013, Rivercrest received the "red dot" award for high design quality and innovation.



BUFF

RIVERCREST FIREPIT KIT





COASTAL SLATE

RAPID PILLAR SYSTEM



PILLAR CAP SOLD SEPARATELY

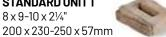


20 x 20 x 41/2" 500 x 500 x 114mm CENTER OPENING 9 x 9"

PILLAR UNIT



STANDARD UNIT 1





STANDARD UNIT 2 12 x 9-10 x 21/4" 300 x 230-250 x 57mm



STANDARD UNIT 3 12 x 9-10 x 21/4" 300 x 230-250 x 57mm



STANDARD UNIT 4 17 x 9-10 x 21/4" 425 x 230-250 x 57mm

4 UNIT RANDOM BUNDLE



JUMPER UNIT 1 8 x 9-10 x 4½" 200 x 230-250 x 114mm



JUMPER UNIT 2 12 x 9-10 x 4½" 300 x 230-250 x 114mm



JUMPER UNIT 3 12 x 9-10 x 41/2" 300 x 230-250 x 114mm



JUMPER UNIT 4 17 x 9-10 x 41/2" 425 x 230-250 x 114mm



JUMPER CORNER UNIT 12 x 9-10 x 41/2" 300x 230-250 x 114mm

4 UNIT JUMPER BUNDLE



LONG CORNER UNIT 17½ x 9-10 x 2¼" 450 x 230-250 x 57mm



SHORT CORNER UNIT 14½ x 9-10 x 2¼" 375 x 230-250 x 57mm



UNIVERSAL BASE UNIT 14 x 19 x 2" 355 x 482 x 55mm





LEFT

Grill Island: Sierra
Paver: Artline™ with Town Hall®
(Basalt) accent

RIGHT
Pillar and Wall: Limestone with Series™
(Black Granite) accent and Ledgestone™
(Grey) coping and pillar cap

BOTTOM
Seat Wall and Water Feature:
Limestone with Natural Stone
(Stone Cliff Grey) coping
Paver: Richcliff* (Dawn Mist and Pebble
Taupe) with Courtstone* (Basalt) accent



WALLS | LINEO DIMENSIONAL STONE

CLASSIC

Lineo[™] Dimensional Stone

COPING OPTIONS

We recommend using Ledgestone[™], Natural Stone, or Universal Coping.









ALMOND GROVE

LIMESTONE

SIERRA

MIDNIGHT CHARCOAL
PILLAR/CORNER UNIT ONLY



8 x 24 x 4" 200 x 600 x 100mm



8 x 20 x 4" 200 x 500 x 100mm



8 x 16 x 4" 200 x 400 x 100mm



8 x 12 x 4" 200 x 300 x 100mm


4 UNIT RANDOM BUNDLE



PILLAR UNIT / CORNER UNIT 8 x 16 x 4" 200 x 400 x 100mm



LEDGESTONE[™] **PILLAR CAP** 28½ x 28½ x 3½"
720 x 720 x 90mm



UNIVERSAL BASE UNIT 14 x 19 x 2" 355 x 482 x 55mm





LEFT
Steps and Coping: Almond Grove
Pavers: Copthorne® (3 Color Blend)

RIGHT Seat Wall and Pillars: Almond Grove

BOTTOM Grill Island: Almond Grove with Copthorne (Basalt) accent



WALLS | ESTATE WALL

CLASSIC

Estate Wall

COPING OPTIONS

We recommend using $Ledgestone^{T}$.







ALMOND GROVE GRANITE



6" LARGE UNIT 16 x 9 x 6" 380 x 230 x 150mm



6" MEDIUM UNIT 9 x 12 x 6" 230 x 300 x 150mm



6" SMALL UNIT 8 x 9 x 6" 200 x 230 x 150mm



6" CORNER 12 x 9 x 6" 300 x 230 x 150mm

3 UNIT 6" WALL BUNDLE



3" LARGE UNIT 16 x 9 x 3" 380 x 230 x 75mm



3" MEDIUM UNIT 9 x 12 x 3" 230 x 300 x 75mm



3" SMALL UNIT 8 x 9 x 3" 200 x 230 x 75mm



3" CORNER 11 x 12 x 3" 280 x 300 x 75mm

3 UNIT 3" WALL BUNDLE



COPING UNIT 12 x 9 x 12 x 3" 300 x 230 x 300 x 75mm



COPING UNIT 11 x 9 x 12 x 3" 280 x 230 x 300 x 75mm



NEW
MIDNIGHT
CHARCOAL
Coping Only



UNIVERSAL BASE UNIT14 x 19 x 2"
355 x 482 x 55mm





LEFT Retaining Wall: Sierra with Copthorne®
(Basalt) accent and Brussels Fullnose™
(Limestone) coping

RIGHT Firepit: Limestone with Brussels Fullnose™ (Limestone) coping

BOTTOM Fire Table and Grill Island: Sierra Paver: Bristol Valley* (Steel Mountain) with Copthorne* (Basalt) accent



WALLS | BRUSSELS DIMENSIONAL SYSTEM

CLASSIC

Brussels Dimensional System[™]

COPING OPTIONS

We recommend using Ledgestone™, Natural Stone or Universal Coping.







ALMOND GROVE

STANDARD 8 x 12 x 4" 200 x 300 x 100mm



LIMESTONE

UNIVERSAL BASE UNIT 14 x 19 x 2" 355 x 482 x 55mm

SUNSET FIREPIT KITS





Available in Almond Grove, Limestone and Sierra. Round and Square styles available.



CLASSIC

Concord Wall

COPING OPTIONS

We recommend using Ledgestone™, Universal Coping or Concord Coping.





ALMOND GROVE

GRANITE



SIERRA



XL UNIT 12 x 16 x 6" 300 x 400 x 150 mm



CORNER 8 x 12 x 6" 200 x 300 x 150mm



WEDGE CAP UNIT 8½ (7¼) x 12¾ x 3" 215 x (187) x 323 x 75mm



COPING/STEP TREAD 12 x 24 x 3" 300 x 600 x 150mm

Sierra XL Unit

Universal Base Unit recommended.



CLASSIC

SienaEdge[™] New



GRANITE BLEND



STANDARD / CORNER UNIT 11½ x 39 x 7" 290 x 1000 x 180mm



COPING UNIT 11½ x 39 x 7" 290 x 1000 x 180mm

NOTE: Coping Unit can also act as a closed end unit with the unique patented locking mechanism.

Granite Blend





UNILOCK° COLLECTION OF

Steps, Treads, Coping & Caps

From classic, fullnose shapes to pitched-face edges, our steps, treads and coping offer a wide variety of choices for the finishing touch on your project.

Wall: U-Cara® Steel Mountain (Pitched) with Natural Stone coping and steps **Pavers:** Beacon Hill™ Flagstone (Steel Mountain) with Town Hall® (Basalt) accent

Unilock Steps

$Ledgestone^{\scriptscriptstyle{\bowtie}}$



BUFF



GREY



REALA™
Cast from natural stone
STONEMARK™

Natural Stone SANDSTONE



AUTUMN HARVEST



INDIAN COAST



STONE CLIFF GREY



4' LENGTH 16 X 48 x 6" 410 X 1200 x 150mm

6' LENGTH 16 x 72 x 6" 410x 1830 x 150mm

Natural Stone LIMESTONE



BLACK RIVER*



4' LENGTH 16 X 48 x 6" 410 X 1200 x 150mm

6' LENGTH 16 x 72 x 6" 410x 1830 x 150mm

^{*}Must seal with Unicare to keep color black

STEPS, TREADS, COPING & CAPS

Unilock Coping & Caps

Ledgestone^{**}

STONEMARK



BUFF



GREY



COPING UNIT $12 \times 24 \times 2^{3}/4$ " 305 x 610 x 70mm



CLOSED END COPING 12 x 24 x 2³/₄" 305 x 610 x 70mm



FULLNOSE COPING 12 x 24 x 23/8" 305 x 610 x 60mm



LARGE COPING UNIT 13½ x 30 x 2¾" 343 x 762 x 70mm



END COPING $13\frac{1}{2} \times 30 \times 2\frac{3}{4}$ " 343 x 762 x 70mm

24" PILLAR CAP

LARGE CLOSED



720 x 720 x 90mm

24 x 24 x 3½"

28" PILLAR CAP 281/2 x 281/2 x 31/2"

600 x 600 x 90mm

Natural Stone



AUTUMN HARVEST



INDIAN COAST



BLACK RIVER

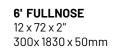


4' ROCKFACE 48 x 12 or 16 x 2"

6' ROCKFACE 72 x 12 or 16 x 2" 1200 x 300 or 400 x 50mm 1830 x 300 or 400 x 50mm



4' FULLNOSE 12 x 48 x 2" 300 x 1200 x 50mm





24" PILLAR CAP 24 x 24 x 2½" 600 x 600 x 65mm

28" PILLAR CAP 28½ x 28½ x 3" 720 x 720 x 75mm

Porcelain Coping New



GOTHAM BEIGE



GOTHAM GRAY



GOTHAM NERO



GOTHAM BIANCO



TRAVSTONE BEIGE



TRAVSTONE NOCE



TRAVSTONE GRAY



COPING 13 x 24 x 11/4" 330 x 600 x 30mm



REALA™

Cast from natural stone

Unilock Coping & Caps

Architectural Pillar Cap



TAN



LIGHT GREY



MIDNIGHT CHARCOAL



ENDURACOLOR®

28 x 28 x 4" 711 x 711 x 100mm

Universal Coping



TAN



LIGHT GREY



MIDNIGHT CHARCOAL



ENDURACOLOR

14 x 19 x 2³/₄" 360 x 480 x 70mm

Concord Wall™



ALMOND GROVE



GRANITE



SIERRA



COPING/STEP TREAD 12 x 24 x 3" 300 x 600 x 150mm



WEDGE CAP UNIT 8½(7¼) x 12¾ x 3" 215 x (187) x 323 x 75mm

Estate Wall™



ALMOND GROVE



GRANITE



SIERRA



MIDNIGHT CHARCOAL NEW



COPING UNIT 12 x 9 x 12 x 3" 300 x 230 x 300 x 75mm



COPING UNIT 11 x 9 x 12 x 3" 280 x 230 x 300 x 75mm

2 UNIT COPING BUNDLE

Brussels Fullnose[™]



ALMOND GROVE



CHARCOAL



LIMESTONE



SIERRA



STANDARD 6 x 12 x 2³/₄" 150 x 300 x 70mm

ANTIQUED FINISHDistressed, timeworn finish

Fullnose[™]



ALMOND GROVE



CHARCOAL




LIMESTONE



SIERRA



STANDARD 6 x 12 x 2³/₄" 150 x 300 x 70mm





Making Your Project Unique

Using Unilock finishing touches can make all the difference in the world to your finished product. With special attention to the details, your landscape dreams can soar above your expectations!

Wall: U-Cara® Steel Mountain (Pitched) with Opal (Smooth) accent and Universal Coping (Light Grey)

Pavers: Umbriano™ (French Grey) with Town Hall® (Basalt) accent

Borders & Banding

The creative use of Unilock borders and banding puts a touch of elegance to your driveway, walkway, patio or any vertical features. Use them to enhance your design selections and create distinctive designs.



PAVER Richcliff* (Smoke Shale) ACCENT Courtstone* (Basalt)





PAVER Series™ (Peppered Granite) ACCENT Copthorne (Basalt)



PAVER Courtstone (Basalt)
ACCENT Copthorne® (Steel Blue)



PAVER Umbriano™ (French Grey) ACCENT Treo® Premier (Charcoal)



PAVER Beacon Hill Flagstone (Steel Mountain)
ACCENT Town Hall (Basalt)



PAVER Umbriano (Summer Wheat) ACCENT Copthorne (3 Color Blend)



PAVER Artline™ (Steel Mountain) ACCENT Series (Black Granite)



PAVER Treo Premier™ (Sierra) ACCENT Copthorne® (Burnt Clay)







WALL Rivercrest*(Coastal Slate)
ACCENT Copthorne*(Basalt)




WALL U-Cara (Opal Smooth)
ACCENT U-Cara (Series Black Granite)



WALL U-Cara* (Fossil Pitched)
ACCENT U-Cara (Umbriano Summer Wheat)



WALL U-Cara (Steel Mountain Pitched) ACCENT U-Cara (Opal Smooth)



LAYING PATTERNS

One of the factors that makes your landscape project unique, is the laying pattern you choose. Your contractor can recommend choices that will utilize the best laying pattern for the product you've selected.

Visit Unilock.com for laying patterns.

JOINTING SAND COLOR CHOICE

Jointing sand color is another way to enhance your landscape dreams, offering a remarkable visual effect by creating stunning contrasts that can visually tie a hardscape together.



BLACK SAND



TAN SAND



GREY SAND

Firepits & Fire Features

Imagine the pure joy of sitting around an outdoor firepit with your friends and family! Envision getting cozy on a cool night and enjoying the mesmerizing flames from your backyard Unilock firepit or fireplace. It's a dreamer's dream come true!



Unilock products can be used to build a custom fire feature that's perfect for your project.



Pre-built Fireplaces

SPECIAL ORDER



BELLARivercrest® Wall and Series accents.



TUSCANYBrussels Dimensional System[™]
and Copthorne°accents.



TOP: Rivercrest* Fireplace with Series accent and Universal Coping (wood boxes built on site)
BOTTOM: Lineo™ Dimensional Stone with Ledgestone™ Coping

Rivercrest Firepit Kit Available in Buff and Coastal Slate.



 $Sunset\ Firepit\ Kit \quad \hbox{Available in Almond Grove, Limestone and Sierra.}$





RomanStack[™] Firepit Kit

Available in Almond Grove, Granite and Sierra.



UNILOCK REDUCED SMOKE INSERT

ONLY SELECTED FIREPITS AVAILABLE WITH ZENTRO TECHNOLOGY FIREPIT INSERT

There's nothing like relaxing around a roaring fire to bring family and friends closer together. But with ordinary firepits, smoke always blows in someone's face – usually yours. With Unilock Reduced Smoke Inserts, stinging eyes are a thing of the past. Zentro's patent–pending technology reburns smoke before it gets anywhere near your eyes. Say hello to good times and goodbye to smoke.





Firepit Kit Accessories

The following accessories are available for any firepit kit. CONTACT YOUR LOCAL TERRITORY MANAGER FOR DETAILS.



 ${\sf KETTLE\,HOOK}$



24" SWING AWAY GRILL



SCREEN



ACCESSORY POST WITH COLLAR



FIREPIT GRILL


Selected firepit kits comes with a firepit grill that fits securely into the firepit.

Outdoor Kitchens

The evolution of the backyard BBQ is a Unilock specialty.
We have a fabulous selection of products to help build custom grill islands and outdoor kitchens that fit your space perfectly and will make you the culinary star of the neighborhood!

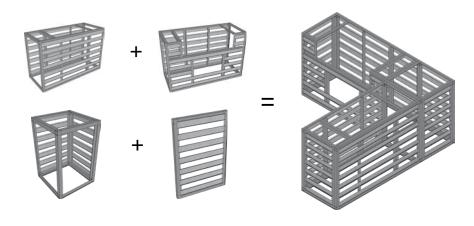




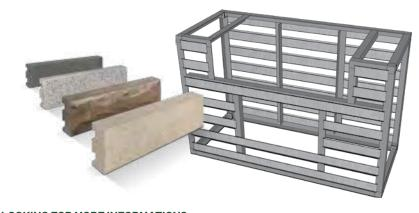


U-Cara[®] Modular System

The U-Cara® Modular System offers a variety of aluminum frames that can be mixed and matched to construct vertical features like grill islands. Speak to your contractor to select a design and a U-Cara fascia panel finish to suit your project.



With the U-Cara Modular System you can build Grill Islands, Bars, Back splashes, Fire Tables and Pillars.



LOOKING FOR MORE INFORMATION?Visit Unilock.com to download the U-Cara Modular System Brochure.





Pillars & Water Features

Pillars


Pillars add a sense of permanence and strength to your landscape dreams, creating visual interest with height variation and functionality. Pillars are great for creating a visual anchor to walls and a place for extra lighting. By adding pillars, you can let your imagination run wild!





Looking for Something Different?Speak to your contractor about using Unilock products to build a custom feature that's just right for your project.








Water Features

From fountains and ponds to waterfalls and custom water features, these soothing additions are a popular way to enhance your landscape. Unilock products can be used to build an endless variety of water features, perfect for your landscape dream.





U-Cara Wall Mount System

The U-Cara Wall Mount System allows you to put the finishing touches on your project by cladding existing structures like unsightly exposed foundation areas or concrete steps with U-Cara fascia panels.





LOOKING FOR MORE INFORMATION? Visit Unilock.com to download the U-Cara Wall Mount Brochure.



Sometimes it can seem like a daunting task to turn your landscape dreams into reality. We understand and we're here to help you every step of the way. Whether you are looking to create a simple front entry or a complete outdoor living installation, no project is too big or too small for Unilock! We've heard the question asked many times, "Where Do I Begin?" The short answer? You begin with Unilock!





Learn About Unilock Superior Products



Exclusive Unilock **Technologies**

All products are not created equal. Many products look great when they're first installed, but after time the difference shows. For over 48 years, the very best designers and contractors have relied on Unilock to supply cutting edge paver and wall products that enable them to build extraordinary projects that stand the test of time.







Reala[™]

Utilizing REALA technology, a multitude of natural stone surfaces, brick and historic cobblestones are cast to create a wide variety of authentic textures with consistent dimensions that are more cost efficient to install.

PRODUCTS WITH REALA:

COPTHORNE®, COURTSTONE®, RICHCLIFF®, TOWN HALL®, RIVERCREST® WALL AND LEDGESTONE™



Ultima[™]

Only Unilock has the technology in North America to manufacture Ultima Concrete resulting in pavers up to four times the stronger than poured concrete. With Ultima, the look you purchase is the look that will last.

PRODUCTS WITH ULTIMA:

COPTHORNE®, COURTSTONE®, RICHCLIFF® AND TOWN HALL®






Learn more about **Unilock Technologies** at Unilock.com.





Exclusive Unilock Technologies

Unilock is the only company in North America with memberships in Eurobeton and Stein + Design, two prestigious European concrete product innovation groups. This gives us exclusive access to leading edge product designs and manufacturing processes.



ColorFusion[™]

The look of natural granite is achieved when color and granite particles are randomly dispersed using proprietary ColorFusion technology to achieve a unique mottled surface.

PRODUCTS WITH COLORFUSION:

UMBRIANO™ AND U-CARA®









With EasyClean, the occasional spill doesn't have to leave a lasting mark on your new pavement. Unlike costly after-market sealers which merely coat the top, EasyClean goes beyond the surface and becomes integral to the product during manufacturing, making spills and other debris easier to clean before a stain can develop.

PRODUCTS WITH EASYCLEAN:

BRISTOL VALLEY®, MATTONI™, UMBRIANO™ AND WESTPORT™

Nothing protects pavers from stains like EasyClean.

- ✓ Pavers are pre-sealed at the factory
- ✓ Enhanced resistance to weathering
- ✓ Reduced dirt absorption
- ✓ Stains from leaves, coffee, ketchup, mustard, wine and BBQ oils are easier to remove

| UNILOCK PAVERS | Classic | EnduraColor | Elegance | EasyClean | Reala | Ultima | ColorFusion | Permeable | Vehicular |
|-----------------------------|---------|-------------|----------|-----------|-------|--------|-------------|-----------|-----------|
| Artline [™] Smooth | | • | | | | | | | • |
| Artline Umbriano | | • | | • | | | • | | • |
| Beacon Hill™ Flagstone 60mm | | • | | | | | | | |
| Beacon Hill™ Flagstone 80mm | | • | | | | | | | • |
| Beacon Hill Smooth | | • | | | | | | | |
| Beacon Hill Smooth XL | | • | | | | | | | |
| Bristol Valley [®] | | • | | • | | | | | |
| Brussels Block® | • | | | | | | | | • |
| Camelot™ | • | | | | | | | | • |
| Copthorne* | | • | • | | • | • | | | • |
| Courtstone® | | • | • | | • | • | | | • |
| Eco-Priora™ | • | | | | | | | • | • |
| Hollandstone™ | • | | | | | | | | • |
| Mattoni™ | | • | | • | | | | | • |
| Richcliff° | | • | • | | • | • | | | • |
| Series 70mm | | • | | | | | | | • |
| Series 60mm | | • | | | | | | | |
| Town Hall* | | • | • | | • | • | | • | • |
| Transition™ | | • | | | | | | | • |
| Thornbury™Smooth | | • | | | | | | • | • |
| Treo® Classic | • | | | | | | | | • |
| Treo®Premier | | • | | | | | | | • |
| Treo*Smooth | | • | | | | | | • | • |
| Tribeca Cobble™ | | • | | | | | | • | • |
| Umbriano™ 60mm | | • | | • | | | • | | |
| Umbriano 70mm | | • | | • | | | • | | • |
| Westport™ | | • | | • | | | | | • |

| UNILOCK WALLS | Classic | EnduraColor | StoneMark | Reala | ColorFusion | Two-Sided | Garden | Engineered |
|------------------------------|---------|-------------|-----------|-------|-------------|-----------|--------|------------|
| Brussels Dimensional System™ | • | | | | | • | • | |
| Lineo™ Dimensional Stone | • | | | | | • | • | |
| Estate Wall™ | • | | | | | • | • | |
| Concord Wall™ | • | | | | | | • | • |
| Rivercrest* Wall | | | • | • | | • | • | • |
| SienaEdge [™] | • | | | | | • | | • |
| U-Cara® | | • | | | • | • | • | • |

| STEPS & COPING | EnduraColor | StoneMark | Reala | Two-Sided |
|--------------------------|-------------|-----------|-------|-----------|
| Architectural Pillar Cap | • | | | • |
| Ledgestone™ | | • | • | • |
| Universal Coping | • | | | • |

COPING PAIRING OPTIONS

| UNILOCK COPINGS | Ledgestone | Universal Coping | Natural Stone | Brussels Fullnose | Concord Wall | Estate Wall |
|-----------------------------|------------|------------------|---------------|-------------------|--------------|-------------|
| Brussels Dimensional System | • | | • | • | | • |
| Lineo Dimensional Stone | • | | • | | | • |
| Estate Wall | • | | • | | | • |
| Concord Wall | • | • | • | | • | • |
| Rivercrest Wall | • | | • | | | |
| U-Cara | • | • | • | • | | |

STEP

Learn About The Process



Now that you've been inspired by our many different products and ideas, it's time to get down to the nitty gritty. We want you to have all of the information you need to make your project a huge success.



3D Rendering Created with Uvision® 3D Design Software

The construction process on the following pages will guide you through the various steps of a landscape project. As always – the helpful people at Unilock are always here to answer your questions and provide solutions.

Construction Process

STEP 1 | EXCAVATION

The first step in any project is excavation of grass and topsoil. The depth will depend on two factors:

- **1.** Soil Type Clay soil requires deeper excavation; sandy soil requires less.
- 2. Use Heavy loads like driveways and retaining walls require deeper excavation; lighter loads like patios and walkways require less.

Depth of excavation can be reduced by adding DriveGrid™ once the soil has been removed.

STEP 2 | GRAVEL BASE

The excavated area will be filled with a gravel base. This gravel base needs to be:

- > **Strong enough** to handle the load of whatever is placed on the surface.
- > Free draining so that water drains out of the base into the subsoil. Retaining walls may require a perforated drain pipe in the gravel base to direct water away from the base of the wall.
- > **Extended** at least six inches beyond the edges of the finished paver surface.
- > **Compacted** in several layers, using the proper equipment.



STEP 3 | **BEDDING LAYER**

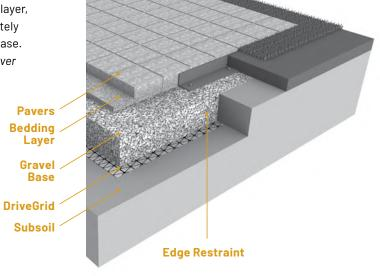
A 1" (25mm) layer of sand or tiny stone chips is spread out and smoothed on top of the solid gravel base.

This layer allows paver or wall units to be leveled or sloped for smoothness and drainage.

Some contractors may recommend a poured concrete surface instead of a typical bedding layer, which is fine as long as the concrete is accurately poured and sits on a stable and well-drained base.

Note: Once concrete is poured, the height of paver or wall units can no longer be adjusted.

PAVER CONSTRUCTION






Need help finding a qualified contractor?

Call us at 1-800-UNILOCK or register online at Unilock.com and we'll match you with a Unilock Authorized Contractor in your area.

WALL CONSTRUCTION



STEP 6 | SEALING

Unilock pavers will be durable with, or without, a sealer. Some homeowners choose to apply a sealer to enhance the color of the pavers, while others choose to appreciate the color of the pavers as they are. Some Unilock pavers are sold factory sealed. If you choose to seal, you should plan to re-seal every 3-5 years.

Factory Sealed Products

Elegance® Pavers and Unilock pavers manufactured with EasyClean™, have been pre-sealed in the factory and do not require sealing after installation. To clean and brighten the surface at any time, a gentle power washing of the surface is recommended. If you still wish to re-seal the surface, you must wait a minimum of 3 years before applying sealer. Only use solvent based sealers.

REMEMBER: A quality project relies on a quality foundation. We recommend hiring a professional contractor.

STEP 4 | RESTRAINT SYSTEM

For pavers, an edge restraint will be secured with long metal spikes or a concrete edge will be installed to prevent perimeter pavers from drifting out. For walls, glue may be used to secure rows of blocks. Larger retaining walls may require geogrid every few layers to secure the wall into the soil that is being retained.

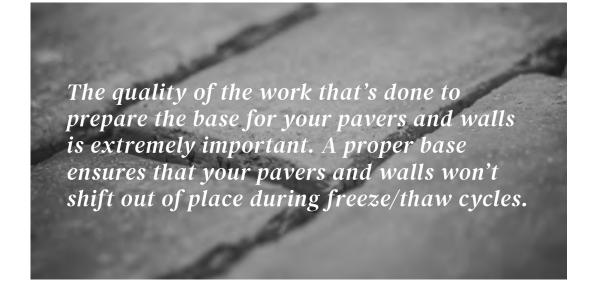
STEP 5 | JOINT MATERIAL

The color you choose for joint material impacts the overall aesthetic. It also plays an important role between pavers by keeping out weeds and other debris. Your contractor can help you decide which joint material is right for your project.

There are two types of joint material to choose from:

Basic Jointing Sand – Years ago, this was the only joint material available. As it wears away, issues with weeds could arise. If you choose a basic sand, we recommend that you use a joint stabilizing sealer and be prepared to replenish the sand when needed.

Polymeric Sand - This special sand stays in place longer because it is combined with a binding agent. However, it's not right for every project and needs to be installed with care to prevent hazing.





BLACK SAND



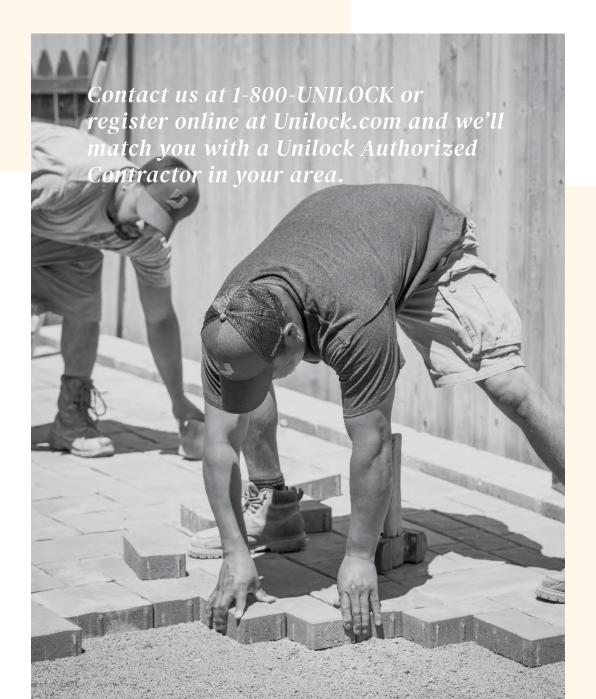
TAN SAND



GREY SAND

STEP

Find a Contractor



Choosing the right contractor for your project is the most important decision of all because even the best materials can be spoiled by poor installation and workmanship. Be sure to ask the right questions and keep in mind that the cheapest quote is rarely the best option.

Our Referral Program will match you with a highly competent contractor who meets the rigid standards we impose to ensure the best quality work and results. Simply contact us online, by phone or at one of our locations and we'll help you find a contractor guaranteed to do the job right.





Learn more about Authorized Contractors at Unilock.com

8 Tips for Choosing A Contractor



1 WORKMANSHIF



- > Ask to see projects the contractor completed more than two years ago so you can see how their work holds up over time.
- > Are the pavers laid in a way that minimizes awkward cuts?
- > Are the curves of the project cut in a way that minimizes large gaps?
- > Have edge restraints been used and still in place?
- > How long does the contractor guarantee the work?
- > How many warranty claims has the company had in the past two years?

2 SUB-CONTRACTING



Some contractors will hire other companies to perform parts of the work, like lighting and irrigation. Be sure to ask the contractor about these sub-contractors and how they will be managed.

3 RELEVANT EXPERIENCE



- > How long has the contractor been installing pavers and walls?
- > Has the contractor installed projects in the past with the features you're considering (eg. a raised patio, retaining wall or water feature)?

BASE PREPARATION



- > What are the contractor's base preparation methods?
- > What materials are used and why?
- Is there a standard procedure for base preparation or will the contractor assess your site's unique needs?

5 TIMING



- Ask the contractor how far in advance they are booking projects and how long your project might take.
- > What are the contractor's payment terms?
- > Is an upfront deposit required to secure the timing of the project?

6 DOCUMENTATION



- > Does the contractor have the proper licensing for their work?
- > Does the contractor have liability insurance and are employees covered by Workers Compensation?
- > Will there be permits required for the job and if so, who is responsible to secure them?

7 COMPATIBILITY



- Do you like this contractor? Can you easily communicate and understand each other? Is this someone you can trust?
- > Ask if the person you're meeting will be on site throughout the project or if someone else in the company will be your day-to-day contact person.
- > Contacting references can help you understand how the contractor operates throughout a project.

8 DESIGN



- > Does the contractor offer a design service? Is there a cost for this?
- > Is the design hand drawn or rendered in 3D?
- > Are the contractor's designs something you would like for your project?



Protect Your Investment



Learn how to take care of your Unilock products to ensure that they stay beautiful and functional for years to come.

Weeds Can Be Prevented

When a proper base is installed, there is no soil directly beneath your pavers for weeds to grow. However, if the joints are not kept full with jointing material, it is possible for dirt and weed seeds to blow in from the surrounding area and germinate in the joints.

In the past - a basic sand was the only jointing material available. Unless it was replenished regularly, rain would erode the sand, leaving joints vulnerable to weeds.

Today - new varieties of sand stabilizing compounds and polymeric jointing material are available which relieves homeowners from this maintenance burden. See page 153 for more information on jointing material choices.



Spring Maintenance

Although most Unilock® products are designed to be low maintenance, there are a number of preventative maintenance steps that can be performed each spring to ensure that your project keeps its pristine appearance throughout patio season.

Check for "creep" - this is where the stones push out (due to winter stress, traffic or failure of the edge restraint), dips, deformations or stains. Should you discover any of these problems, they are all fixable.

Visit Unilock.com or speak to our friendly Unilock staff to find solutions.



Fall Maintenance

The most important thing to do in the fall is to keep leaves and other debris off your stones. Remove any plant pots, furniture, urns and BBQs that can leach rust onto your surfaces.



Winter Maintenance

While Unilock products are de-icing salt resistant, using calcium-based products or rock salt (sodium chloride) to melt ice is highly recommended. Use a plastic shovel and plastic blade protectors on snow plows or blowers to protect the surface.

NOTE: Avoid magnesium-based de-icing products as they are very aggressive and may cause damage to the concrete surface.



Search more FAQ's at Unilock.com.




Navy Pier. Chicago, IL.Designer: James Corner Field Operations

Prestigious Public Spaces

PROS WHO KNOW, CHOOSE UNILOCK

Many of the same
Unilock products
available to homeowners
in this catalog have been
trusted by professionals
to perform in large scale
commercial projects.

For years, Architects, Engineers, Installation Contractors and Designers across North America have turned to Unilock for leading edge designs and products that are proven to withstand the demands of heavy use.



Did You Know?

Unilock leads the industry with proprietary technologies.



Plymouth Rock, Plymouth, MA. Designer: BETA Group Inc.

Choose the brand the pros choose. There's nothing better than Unilock when it comes to withstanding the test of time.



Little Caesars Arena, Detroit, Ml. Designer: SmithGroup.




Indianapolis Motor Speedway, Indianapolis, IN.Designer: Browning Day Mullins Dierdorf.

Our Quality Commitment

Unilock was the first concrete paver manufacturer in North America to offer a Lifetime Guarantee, and since then we have continued to stand behind it to ensure customers are completely satisfied with our products. With almost 2 billion stones in the ground, that's quite the commitment!

Our products are better and stronger than other brands. In fact, our internal standards of manufacturing in the USA and Canada far exceed industry standards set by ASTM (American Society for Testing and Materials) and CSA (Canadian Standards Association) and other European organizations.



LIFETIME GUARANTEE - RESIDENTIAL

Our Transferable Lifetime Guarantee warranties the structural integrity of Unilock concrete paving stones and retaining wall units when used in residential applications. It covers any structural failure or deterioration of the concrete unit resulting from normal use or from the reasonable application of sodium chloride (common rock salt used for deicing). StoneMark™ products have the same warranties as Unilock paving stones and retaining walls, but cannot be warrantied against damage resulting from de-icing products.

Any materials installed and maintained to our guidelines, and subject to normal wear, that prove defective, will be replaced without cost. Proof of purchase is required. Customers are encouraged to submit receipts to us as soon as their project is complete, using the Unilock Warranty Registration Form on our website (Unilock.com).

Purchasers need to ensure that the product they purchase is appropriate for their intended application; for example, only certain thicknesses of products are appropriate for driveways. Color matching of the replacement product and/or lost time cannot be guaranteed and labor costs related to installing replacement product is not included. Unilock reserves the right to seek a professional diagnosis and opinion to determine the exact cause of the product failure. If the failure falls within our warranty parameters, Unilock will replace the defective product.

EXCLUSIONS – Unfortunately, some things are beyond the control of Unilock, and are therefore not covered by this warranty. These include: naturally occurring efflorescence, hazing from polymeric jointing sand, scratching and chipping resulting from snow removal or construction equipment,

damage caused by natural or un-natural disasters, or negligence by anyone other than Unilock. The Unilock warranty also does not cover deterioration or damage as a result of poor design or poor installation practices that are contrary to specifications as laid out by ICPI (Interlocking Concrete Pavement Institute) and the NCMA (National Concrete Masonry Association). For more information please visit www.icpi.org and www.ncma.org. Additionally, please refer to the Maintenance, Color and Installation Advisories.

MAINTENANCE ADVISORY

1. Cleaning and Sealing

As with anything that is outdoors, Unilock products are subject to harsh weather, dust, acid rain, leaf stains, water stains and general wear from foot or vehicular traffic. Therefore, periodic cleaning using environmentally safe detergents designed for cleaning concrete is recommended to maintain a bright, fresh appearance.

To make subsequent cleaning easier and more effective, a concrete sealer can be applied to new or cleaned products to help prevent the penetration of substances that can cause stains.

There are many types of concrete cleaners and sealers on the market. Always read the instructions carefully before using the product to make sure that it will function as expected. Testing first, in a small unobtrusive area, is always a good idea to ensure the results are acceptable. Consult your local hardscape dealer to find the products best suited for your paver or wall installation.

Visit Unilock.com to register for your Transferable Lifetime Guarantee.

2. Winter Maintenance

Snow removal by way of metal blades on plows or shovels will scratch and chip the surface of pavers, causing permanent damage. To mitigate this risk, metal snow clearing blades must always have a polyurethane or rubber cutting edge attached when plowing pavers.

De-icing Salts - The use of de-icing products on paver surfaces is important for safety and to help mitigate snow accumulation. Most de-icing products will have some effect on concrete, even if the product label indicates that it is safe on concrete. If you must use a de-icing product, we recommend that you use Sodium Chloride (ordinary rock salt) or Calcium Chloride (for colder climates). Always apply sparingly. The use of de-icing products on StoneMark, wet-cast pavers, slabs or coping may damage the product and therefore is not recommended. Whenever possible use a coarse sand as an anti-slip measure instead of de-icing chemicals.

COLOR ADVISORY

1. Selection

Due to the inherently variable nature of printed materials and digital monitors, Unilock cannot guarantee that products will match the color of printed or online images. Therefore, when making final product selections, decisions should be made based on actual stones which are readily available from Unilock, Authorized Contractors or Authorized Dealers. Most Unilock products are not comprised of a single color, but rather contain blended colors for a more natural appearance. This means that there will be significant color variance from stone to stone, so purchasers should view multiple units together to get a more accurate impression of the overall color.

Note: Unilock Natural Stone variations are outside

the control of Unilock. Purchasers of natural stone must be willing to accept this inherent variability.

2. Pre-installation checking

Always check the label to ensure that the Unilock product delivered to your project is the product and color ordered. If there is a discrepancy, or if the product inside the packaging doesn't appear to be correct, contact your hardscape dealer before installing any pavers or wall units. If the product is installed, it indicates your acceptance of the products as delivered.

3. Blending

If the project requires more than one bundle of product it's always a good idea to draw product from several bundles when installing, as this ensures that any variation between bundles will be seamlessly integrated in the project. When bundles are from different production runs, random selection from multiple bundles is even more important.

4. Efflorescence

Efflorescence is a naturally occurring process that may appear as a white or light grey powder on the surface of concrete, clay or natural stone. It is temporary, and will disappear over time. However, if it is bothersome, an efflorescence cleaner can be used to remove it. There is no way to predict or prevent efflorescence. Because it does not compromise the structural integrity of the product, it is not covered by Unilock product warranties.

INSTALLATION ADVISORY

1. Construction Residue

While a certain amount of dirt on pavers and walls is inevitable during the construction phase, installers are strongly encouraged to clean as they go as construction residue can embed in the surface and become difficult to remove. The slurry produced during wet-saw cutting is particularly stubborn to clean if allowed to dry on the surface of pavers. Unilock warranties do not cover stains caused by a failure to remove construction residue.

2. Polymeric Haze

Surface hazing caused by polymeric jointing sand is not the responsibility of Unilock. Polymeric jointing sand should only be installed by an experienced and knowledgeable contractor. Any sand that is left on the surface prior to activation will result in a haze that is very difficult and time-consuming to remove. Only the highest quality, brand name polymeric sand that is guaranteed by the manufacturer should be used.

3. Compaction Damage

Both smooth and textured paver surfaces can be scratched by compaction equipment used to 'flatten' a new paver installation. Therefore, metal plate compactors must be fitted with a polyethylene mat to protect the paver surface from becoming scratched, or a superior option is to use a rubber-roller compactor instead. Damage to product surfaces caused by failure to follow these instructions is not covered by Unilock product warranties.

FIRE PIT WARNING

Wood-burning fire pits must be lined with a proper metal insert or refractory (fire-rated) brick to protect the concrete components from extreme exposure to heat. Extreme heat on a concrete surface may affect the structural integrity of the concrete and can be dangerous. The floor of the fire pit should always be constructed using refractory brick or a sand bed. For your safety, always use a spark screen over the fire.



Index



PAVERS & SLABS

| Artline [™] Smooth | 7931 |
|-------------------------------|---------------------------|
| Artline Umbriano | 81 |
| Beacon Hill™ Flagstone 60mm | 6513, 24-25 |
| Beacon Hill™ Flagstone 80mm | 67 |
| Beacon Hill Smooth | 6915, 16, 35, 41 |
| Beacon Hill Smooth XL | 7123 |
| Bristol Valley® | 7513, 20 |
| Brussels Block® | 4937 |
| Camelot™ | 51 |
| Copthorne® | 10918, 29, 30, 34, 37, 38 |
| Courtstone® | 10128, 31 |
| Eco-Priora [™] | 54 |
| Hollandstone™ | 53 |
| Mattoni™ | 77 |
| Natural Stone Sandstone | |
| Natural Stone Limestone | 93 |
| Porcelain Tile | 95 |
| Richcliff® | 9734, 36, 39, 46 |
| Series™ | 8731 |
| Thornbury [™] Smooth | 63 |
| Town Hall® | 10526, 28, 32, 37, 142 |
| Transition™ | 61 |
| Treo® Classic | 55 |
| Treo® Premier | 57 |
| Treo® Smooth | 59 |
| Tribeca Cobble™ | 8929 |
| Umbriano™ 60mm | 8313, 18-19, 32, 39-40 |
| Umbriano 70 _{mm} | 8510, 14 |
| Westport [™] | |
| | |



RETAINING WALLS AND VERTICALS

| 2513, 20, 22 |
|-----------------------------|
| 26 |
| 23 |
| 2118-19, 22, 41 |
| 1910, 14, 17-19 |
| 27 |
| 1515, 16, 23, 112, 128, 134 |
| 1 |



STEPS, TREADS, COPING & CAPS

| Architectural Pillar Cap | 132 |
|--------------------------------|-----------|
| Brussels Fullnose [™] | 13320 |
| Concord Wall™ | 132 |
| Estate Wall™ | 133 |
| Fullnose [™] | 133 |
| Ledgestone [™] Steps | 13017 |
| Ledgestone™ Coping | 13110, 17 |
| Natural Stone Steps | 13032 |
| Natural Stone Coping | 13123 |
| Porcelain Coping | 131 |
| Universal Coping | 13216 |
| | |



TOPICS OF INTEREST

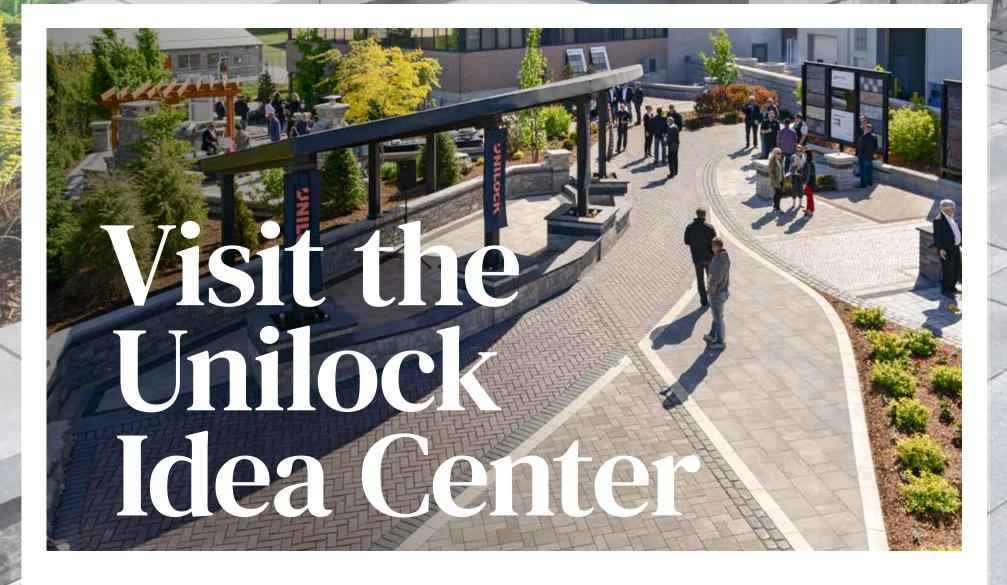
| Borders and Banding | 136 |
|--------------------------|-----------------------------------|
| Classic | 44 |
| ColorFusion™ | 14881-85, 117 |
| Construction Process | 152 |
| Coping | 131-133 |
| Coping Pairings | 150 |
| EnduraColor™ | 44 |
| Elegance™ | 44 |
| EasyClean™ | 14873, 75, 81-85 |
| Firepits | 13910, 14, 16, 18-19, 41 |
| Fireplaces | 138 |
| Joint Material | 153 |
| Maintenance | 156 |
| Outdoor Kitchens | 14014-15, 25, 39, 41 |
| Outdoor Idea Center | 6 |
| Permeable Pavers | 4554, 59, 63, 89, 105 |
| Pillars | 14210, 13-15, 16-19 |
| Reala [™] | 14797, 101, 105, 109, 119, 130-13 |
| Retaining Walls | 113-12715-16, 20, 22, 24 |
| Sealing | 153 |
| Steps | 130 |
| StoneMark | 45119, 130-131 |
| U-Cara Modular System | 141 |
| U-Cara Wall Mount System | 143 |
| Ultima™ | 14799, 103, 107, 111 |
| Water Features | 14210, 15, 23 |

Unilock Ltd. and Hengestone Holdings, Inc. are the owners or authorized users of all trademarks used in this publication unless otherwise specified. Umbriano™ are trademarks of Metten Stein + Design GmbH & Co KG used under license by Unilock®. Measurements throughout this portfolio are nominal. Not all products shown are available at all Unilock locations. Log on to Unilock.com for availability. Colors shown in this catalog should be used only as a guide. Colors should always be chosen from actual samples. Contact your local Unilock representative for color availability in your area.

©2021 Hengestone Holdings, Inc.

On the cover:

Pavers: Copthorne® (Basalt) walkway with Bristol Valley® (Bavarian Blend) inlay and Brussels Block® (Limestone) accent Seat Wall, Pillars, Grill Island and Fire Feature: Rivercrest (Buff) with Ledgestone® (Buff) coping and pillar caps



See

An expansive display of Unilock products in a life-size outdoor setting.

+ Talk

To our knowledgeable staff and we'll help you create a plan to achieve the outdoor space you're dreaming about.

+ Take

FREE samples of Unilock paver and wall products home with you.



See

See virtual tour at

Unilock.com

Please feel free to walk around and browse our Outdoor Idea Center at any time. Call 1-800-UNILOCK or visit Unilock.com for more details and staff hours.



BOSTON

(508) 278-4536

CHICAGO (630)892-9191

MILWAUKEE (262)742-3890

KANSAS

(913) 417-7985

MICHIGAN (248) 437-7037

NEW YORK (845)278-6700

MID-ATLANTIC

(202)798-2060

ONTARIO (416) 646-9000

CINCINNATI/KY/TN (513) 202-0219

OHIO/WESTERN PA/WNY&CNY

(330)927-4000